

June 28, 2018 COMMISSION REPORT

Table of Contents

Notice Of Public Meeting And Executive Session	3
Commission Minutes May 18, 2018	5
Agency Reports	7
New Games Introduction	
New Business Item #1	9
Instant Scratch Game Profiles	
New Business Item #2	10
Fantasy 5 Million Dollar Giveaway 2 nd Chance Promotion Profile #89	
New Business Item #3	11
Alice Cooper Second Chance Promotion Profile #90	11
New Business Item #4	12
Amended Fast Play Game Profile	
New Business Item #5	13
Fast Play Game Profiles	
New Business Item #6	14
Triple Twist Game Profile	

NOTICE OF PUBLIC MEETING AND EXECUTIVE SESSION OF THE ARIZONA STATE LOTTERY COMMISSION

Pursuant to Arizona Revised Statute (A.R.S.) § 38-431.02, notice is hereby given to the members of the Arizona State Lottery Commission and to the general public that the Arizona State Lottery Commission will hold a meeting open to the public on June 28, 2018, at 10:00 a.m., in the Arizona Lottery Board Room located at 4740 East University Drive, Phoenix, Arizona. Pursuant to A.R.S. § 38-431.02(B), notice is hereby given to the Arizona State Lottery Commission and members of the public that the Arizona State Lottery Commission may vote to go into Executive Session, which will not be open to the public, for the purpose of obtaining legal advice pursuant to A.R.S. § 38-431.03(A)(3) regarding any of the agenda items, as well as for the purposes listed on the agenda under Executive Session. The Commission may also vote on any item listed on the agenda. One or more members of the Commission may participate by means of telephonic communication.

Call to Order

- 1. Call for Ouorum
- 2. Call for Notice
- 3. Approval of Minutes for May 18, 2018 Public Meeting

New Business

- 1. Discussion and Action on instant scratch game profiles: Reindeer Series #1178, Holiday Cash Drop #1179, Christmas Crossword #1180, Holiday 7 #1181, Money Tree #1182, White Ice 7s #1183, \$100,000 Holiday Countdown #1184, Green Line Slingo® Trio #1185, \$100,000 Crossword #1187, Fruit Explosion #1188, Magic Number Bingo #1189, and \$250,000 Crossword #1191.
- 2. Discussion and Action on Fantasy 5 Million Dollar Giveaway Second Chance Promotion Profile #89
- 3. Discussion and Action on Alice Cooper Second Chance Promotion Profile #90
- 4. Discussion and Action on Amended Fast Play Game Profile: \$20 on the Spot #108
- 5. Discussion and Action on Fast Play Game Profiles: *Crazy 8s #110 and Cherry Twist Progressive #111*
- 6. Discussion and Action Online Game Profile: Triple Twist

Call to the Public

Consideration and discussion of comments from the public. Those members of the public wishing to address the Commission need not request permission in advance and will be given approximately five minutes for their comments and requests. Action taken as a result of public comment will be limited to directing staff to study the matter or rescheduling the matter for further consideration at a later date to comply with A.R.S. § 38-431.02.

Announcements

The next Commission meeting will be held August 24, 2018 at 10:00 a.m.

Adjournment

Materials

A copy of the agenda and background material provided to Commission members, which is not exempt by law from public inspection, is available for public inspection at least 24 hours in advance of the meeting at the Lottery Office located at 4740 East University Drive, Phoenix, Arizona.

Notice

Any amendments or additions to the agenda will be made available at least 24 hours prior to the meeting.

Dated this 21st day of June, 2018

Gregory R. Edgar
Executive Director

Persons with a disability may request a reasonable accommodation, such as a sign language interpreter, by calling (480) 921-4486. Requests should be made as early as possible to allow time to arrange the accommodation.

PUBLIC MEETING OF THE ARIZONA LOTTERY

COMMISSION MINUTES May 18, 2017

PRESIDING Chair Jeff Weintraub via teleconference

COMMISSIONERS Andy Anderson and Debra Roth

LOTTERY Gregg Edgar, Executive Director; Raynie Hosto, Director of Sales; Sherri

Zendri, Deputy Director of Legal Services; and Biju Kamaleswaran, Chief

Financial Officer

Kimberly Siddall, Luanne Mansanares, Mary Cimaglio, Karla Henriksen,

Grace Wang, Shelby Alessi, Joe Leitheim and Denise Boothe

GUESTS IGT Representatives: Russ Harben and Serena Arlotta

Owen's Harkey Representatives: Scott Harkey

Scientific Games Representatives: Topper Wilson and Julio Dieppa Attorney General Representatives: Vineet Shaw and Jothi Beljan

<u>Call to Order</u> - Pursuant to the Public Notice dated May 11, 2018, the Public Meeting of the Arizona State Lottery Commission was called to order at 10:01 a.m. by Chair Jeff Weintraub. A quorum was present.

Chair Weintraub entertained a motion to approve the minutes of the April 20, 2018 public meeting; Commissioner Andy Anderson moved; Commissioner Debra Roth seconded. All members voting aye, the motion carried.

Chair Weintraub entertained a motion to approve changing the order of the agenda. The motion was to start with New Business Items and follow up with the Agency Reports. Commissioner Andy Anderson moved; Commissioner Debra Roth seconded. All members voting aye, the motion carried.

<u>New Business</u> – Chair Weintraub asked if any members of the public wanted to address the Commission regarding instant scratch game profiles: *Lucha Libre Loot* #1176, *Alice Cooper* #1186 and \$215 Million Cash Explosion # 1190. No response from the public.

In accordance with A.R.S. §5-554 (C), Chair Weintraub entertained a motion to approve the order and authorize the Director to issue the order regarding the new instant scratch game profiles: #1176, #1186 and #1190. Commissioner Anderson moved; Commissioner Roth seconded. All members voting aye, the motion carried.

Chair Weintraub asked if any members of the public wanted to address the Commission regarding new promotion profile *Bingo and Crossword 2nd Chance Promotion profile* #88. No response from the public.

In accordance with A.R.S. §5-554 (C), Chair Weintraub entertained a motion to approve the order and authorize the Director to issue the order regarding second chance promotion profile

Bingo and Crossword 2nd Chance Promotion profile #88. Commissioner Anderson moved; Commissioner Roth seconded. All members voting aye, the motion carried.

Chair Weintraub asked if any members of the public wanted to address the Commission regarding Fast Play Game Profiles: \$20 on the Spot #108, and Hot Numbers #109.

In accordance with A.R.S. §5-554 (C), Chair Weintraub entertained a motion to approve the order and authorize the Director to issue the order regarding Fast Play game profiles #108 and #109. Commissioner Roth moved; Commissioner Anderson seconded. All members voting aye, the motion carried.

<u>Director's Report</u> – Director Edgar presented slides and a short video from Young Entrepreneur Academy. Director Edgar advised that Keno was denied by legislation. Director Edgar advised sports betting was approved by the Supreme Court on May 14, 2018. Commission Anderson inquired: "If the Lottery handles sports betting will the Arizona Lottery hire more personnel? Director Edgar advised 70% of the world's sport betting is handled through lottery and yes, the Arizona Lottery would have to hire more personnel. The Arizona Lottery would look into the matter when the time arises. The presentation is attached for the official minutes.

<u>Financial Report</u> – Arizona Lottery Chief Financial Officer, Mr. Biju Kamaleswaran presented fiscal year-to-date financial information. The presentation is attached for the official minutes.

<u>Marketing Report</u> – Arizona Lottery Deputy Director of Products and Marketing, Chris Rogers presented information on the FY19 Marketing Plan, Objective and Goals. The presentation is attached for the official minutes.

<u>Call to the Public</u> Chair Weintraub invited members of the public to speak before the Commission. There were no responses from the public.

Announcements The next Commission meeting will be held June 22, 2018, at 10:00 a.m.

<u>Adjournment</u> Chair Weintraub entertained a motion to adjourn: Commissioner Anderson moved; Commissioner Roth seconded. All members voting aye, the motion carried. Meeting adjourned at 10:51 a.m.

<u>Materials</u> A copy of the agenda and background material provided to Commission members, which is not exempt by law from public inspection, is available for public inspection at least 24 hours in advance of the meeting at the Lottery Office located at 4740 East University Drive, Phoenix, Arizona.

Notice Any amendments or additions to the agenda will be made available at least 24 hours prior to the meeting.

Agency Reports

Report to Arizona Lottery Commission June 28, 2018

New Games Introduction

The following games were introduced since the last commission meeting: Wild Jokers #1149, WILLY WONKA GOLDEN TICKETTM #1152, 24 Karat Crossword #1158, Find a 9 #1160, Crossword #1171, Red Hot 7s #1172 and Lady Luck #1177.

More information on these games is available by visiting the <u>Scratchers</u> section at ArizonaLottery.com

The following games were approved to end, consistent with the Instant Scratch Game Ending Policy. Players have 180 days from the game-ending date to claim prizes.

Date Ended	Price Point	Game No.	Game Name	Beginning Inventory	% Sold through 6/13/18
05/22/18	\$5	1151	High 5	1,502,940	81.1%
05/31/18	\$1	1137	Match 3 Tripler	2,516,400	95.8%
06/05/18	\$2	1060	Bingo	10,244,400	98.9%
06/05/18	\$5	1112	Round Robin Bingo	3,015,900	98.5%
06/05/18	\$10	1117	Money Clip	1,699,440	96.6%
06/05/18	\$5	1122	Diamonds & Pearls Doubler	1,495,380	98.7%
06/05/18	\$2	1123	Dia de los Muertos	1,762,650	92.9%
06/05/18	\$1	1139	Cool 7's	2,517,000	94.7%

ATTACHMENT A

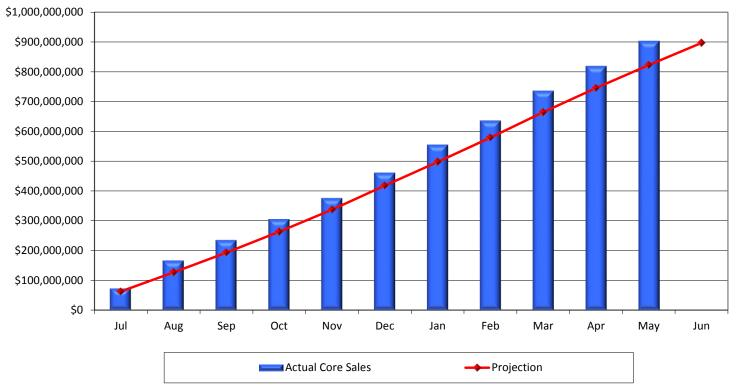


Arizona Lottery Dashboard May 2018

Fiscal Year 2018

Arizona Lottery FY 2018 Sales versus Projections



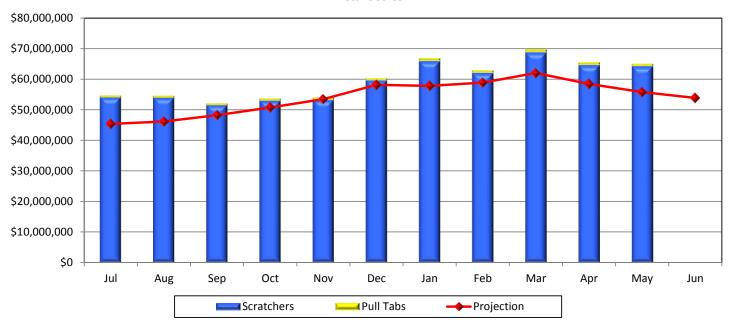


Projection: 822,546,000
Actual Core: 903,036,088
Total Actual: 903,036,088
Difference: 80,490,088
% Difference: 9.8%

- * Total sales are currently 9.8% ahead of projections.
- * The Instant product line (Scratchers & Pull-tabs) at \$659,272,269 are currently 10.8% ahead of projections.
- * Total draw game sales of \$243,763,819 are currently 7.2% ahead of projections.
- * The Multi-State draw games are currently 9.7% ahead of projections; in-state games are 1.8% above projections.

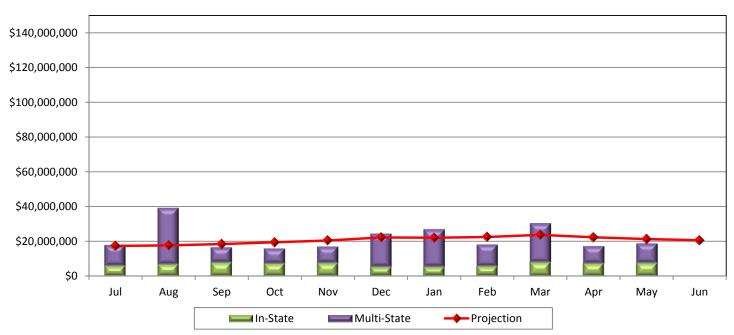
Arizona Lottery FY 2018 Sales versus Projections

Instant Sales



Projection: 595,130,000 Actual: 659,272,269 Difference: 64,142,269 % Difference: 10.8%

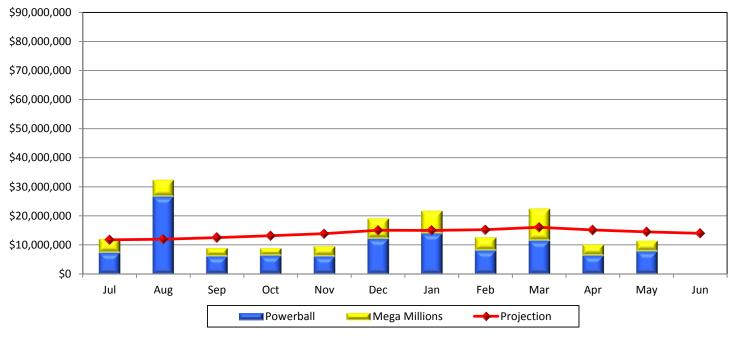
Total Draw Games



Projection: 227,416,000 Actual 243,763,819 Difference: 16,347,819 % Difference: 7.2%

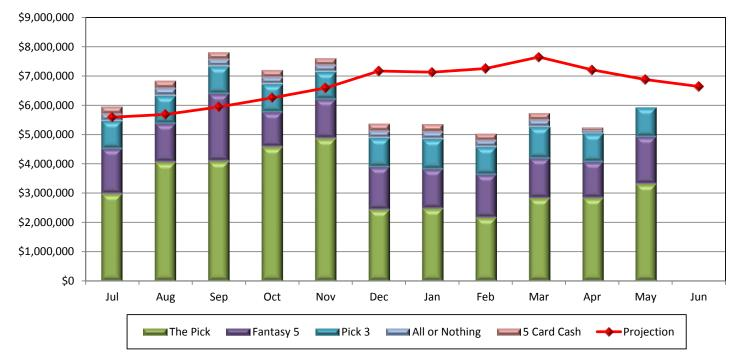
Arizona Lottery FY 2018 Sales versus Projections

Multi-State Games



Projection: 154,056,000 Actual 169,073,365 Difference: 15,017,365 % Difference: 9.7%

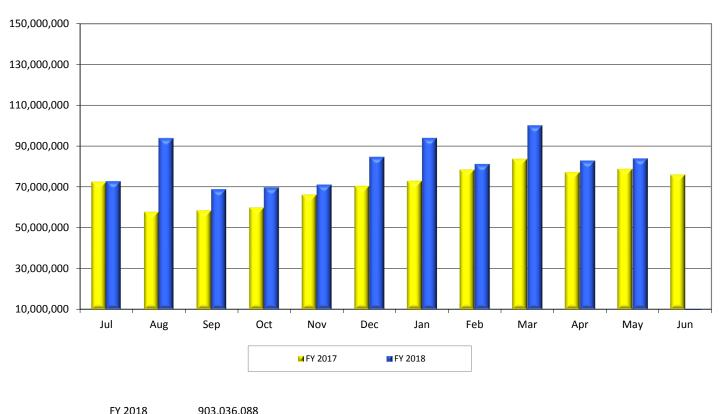
In-State Games



Projection: 73,360,000 Actual 74,690,454 Difference: 1,330,454 % Difference: 1.8%

Arizona Lottery FY 2018 versus FY 2017

Total Sales



903,036,088
776,033,909
16.4%

^{*} Total sales are currently 16.4% ahead of last year.

^{*} The Instant product line (Scratchers & Pull-tabs) are currently 12.7% ahead of last year.

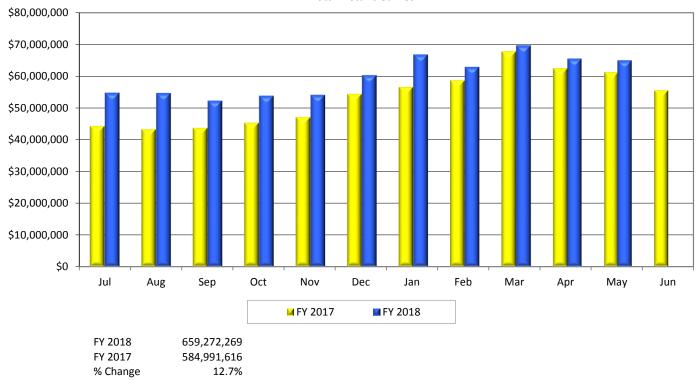
^{*} Total draw game sales are currently 27.6% ahead of last year.

^{*} Sales of the multi-state games (Powerball and Mega Millions) are currently 31.3% ahead of last year.

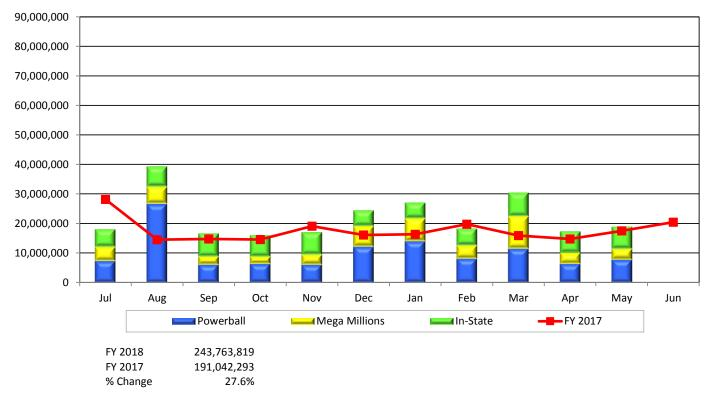
^{*} Sales of the in-state games are currently 19.9% ahead of last year.

Arizona Lottery FY 2018 versus FY 2017

Total Instant Games

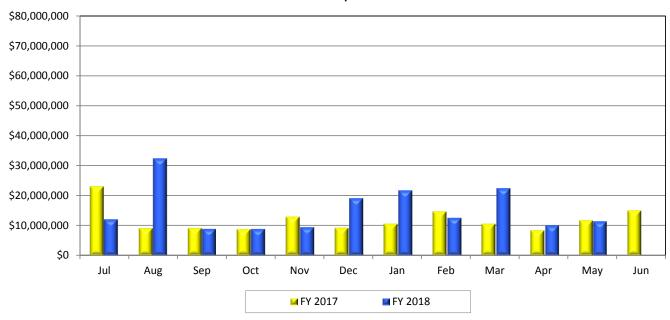


Total Draw Games



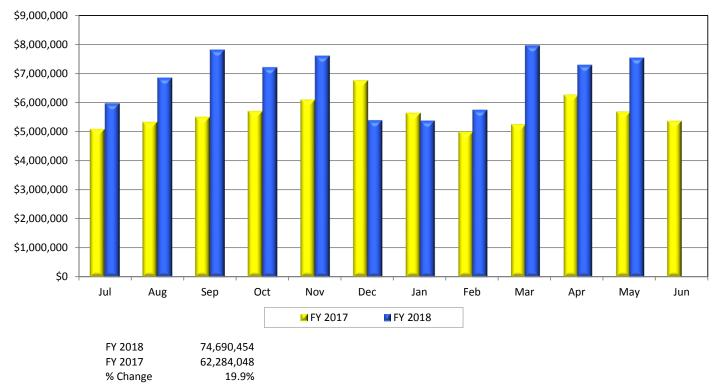
Arizona Lottery FY 2018 versus FY 2017

Multi-State Jackpot Games



FY 2018 169,073,365 FY 2017 128,758,245 % Change 31.3%

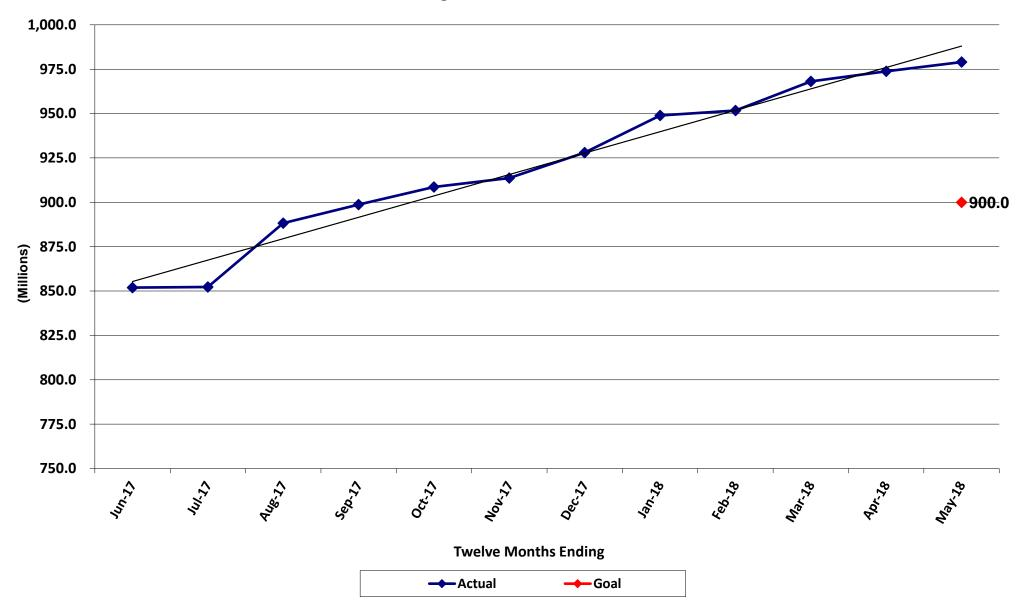
Total In-State Games



Arizona Lottery
Sales by Product - FY 2018

Month	Scratchers	Instant Tabs - Charitable	Instant Tabs - Age Restricted	Total Instants	Powerball	Mega Millions	The Pick / EXTRA	Fantasy 5 / EXTRA	Pick 3	All Or Nothing	5 Card Cash	Fast Play	Total Draw Games	Total Sales
														_
July	54,102,309	503,820	114,480	54,720,609	7,373,038	4,742,504	2,979,004	1,548,405	948,219	225,010	260,752		18,076,932	72,797,541
August	54,009,113	559,572	84,240	54,652,925	26,634,663	5,699,453	4,056,539	1,320,770	954,599	243,364	270,110		39,179,498	93,832,423
September	51,598,544	486,792	123,120	52,208,456	6,127,599	2,769,531	4,089,551	2,304,103	935,189	226,506	249,902		16,702,381	68,910,837
October	53,063,247	592,044	123,120	53,778,411	6,410,746	2,439,254	4,567,945	1,197,706	961,392	223,524	251,818		16,052,385	69,830,796
November	53,304,622	618,210	127,440	54,050,272	6,107,524	3,396,703	4,862,679	1,343,292	940,307	212,962	244,116		17,107,583	71,157,855
December	59,609,493	517,980	112,320	60,239,793	12,203,532	6,885,933	2,440,299	1,459,199	998,738	226,622	258,338		24,472,661	84,712,454
January	65,912,015	703,428	167,400	66,782,843	14,026,604	7,685,409	2,476,865	1,355,593	1,027,832	239,778	270,000		27,082,081	93,864,924
February	62,069,128	622,440	145,800	62,837,368	8,140,383	4,438,688	2,166,848	1,479,400	944,909	213,130	236,380	703,154	18,322,892	81,160,260
March	68,746,417	700,440	169,560	69,616,417	11,536,207	10,916,497	2,832,650	1,365,033	1,069,871	235,172	240,602	2,212,276	30,408,308	100,024,725
April	64,635,808	627,342	183,600	65,446,750	6,427,856	3,691,971	2,834,273	1,244,178	974,948	98,332	100,572	2,036,703	17,408,833	82,855,583
May	64,216,577	599,808	122,040	64,938,425	7,813,702	3,605,568	3,313,243	1,613,378	1,005,107			1,599,267	18,950,265	83,888,690
June														
YTD Sales	651,267,273	6,531,876	1,473,120	659,272,269	112,801,854	56,271,511	36,619,896	16,231,057	10,761,111	2,144,400	2,382,590	6,551,400	243,763,819	903,036,088
YTD Rtlr Commissions	42,332,373	1,306,375	95,753	43,734,501	7,332,121	3,657,648	2,380,293	1,055,019	699,472	139,386	154,868	425,841	15,844,648	59,579,149
% of Sales	72.1%	0.72%	0.16%	73.0%	12.5%	6.2%	4.1%	1.8%	1.2%	0.2%	0.3%	0.7%	27.0%	100.0%
Avg Mo Sales	54,272,273	593,807	133,920	55,000,000	9,400,155	4,689,293	3,051,658	1,352,588	896,759	178,700	198,549	545,950	20,313,652	75,253,007

Annual Sales
Trailing 12 Month Periods



Arizona Lottery Transfers To Other State Funds By Beneficiary - FY 2018

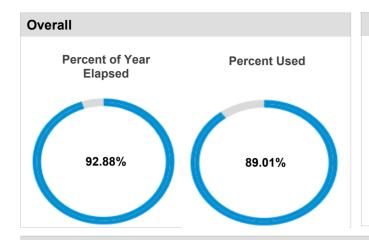
						by belief	iciary - FT 2	2010						
Month	Heritage Game & Fish	Healthy Arizona	State General Fund	Mass Transit LTAF II *	Homeless Shelters	State General Fund II	Arizona Commerce Authority	Univ Capital Debt Service	Dept of Gaming**	Internet Crimes & Victims' Rights***	Internet Crimes & Victims' Rights***	Tribal College Dual Enrollment	C.A.S.A.	Total Transfers
July			3,750,075									36,161		3,786,236
August			3,750,075									54,624		3,804,699
September	3,801,700	7,865,700	24,529,350	8,017,400							225,000	159,216	669,982	45,268,348
**Approp Transfer									300,000					300,000
October			3,750,075											3,750,075
November			3,750,075											3,750,075
December	3,768,800	7,796,800	24,250,850	3,511,600							225,000		954,028	40,507,078
January			3,750,075											3,750,075
February			3,750,075											3,750,075
March	2,429,500	5,349,700	5,369,200		1,000,000	15,490,000	3,500,000	25,065,500			225,000		582,657	59,011,557
April			3,750,075											3,750,075
May			3,750,075					14,544,681		100,000	225,000			18,619,756
June														
YTD Transfers	10,000,000	21,012,200	84,150,000	11,529,000	1,000,000	15,490,000	3,500,000	39,610,181	300,000	100,000	900,000	250,000	2,206,668	190,048,049
YTD FY17 Transfers FY17 Transfers	10,000,000 10,000,000	20,701,600 20,701,600	84,150,000 90,436,112	11,523,600 11,529,000	1,000,000 1,000,000	15,490,000 15,490,000	3,500,000 3,500,000		300,000 300,000	- 100,000	203,700 900,000		3,027,359 3,965,599	150,146,259 198,099,309

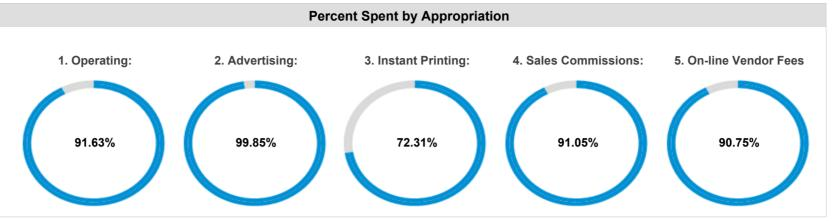
cap based on prior year

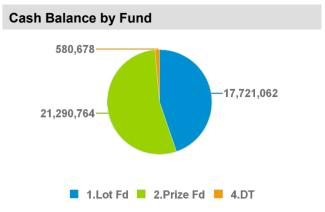
^{**}Pursuant to Proposition 202 (Compulsive Gambling Treatment)

^{***}Pursuant to HB2517 (Victims' Rights & Internet Crimes Against Chrildren)

Arizona Lottery Financial Dashboard



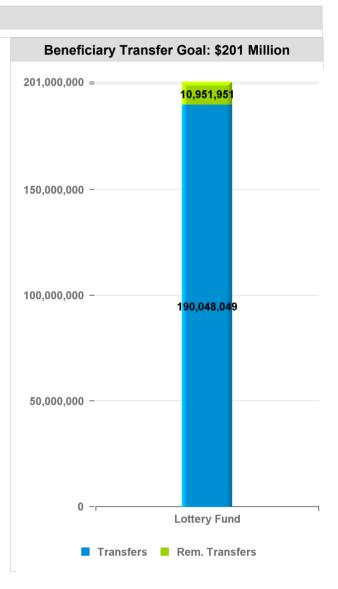




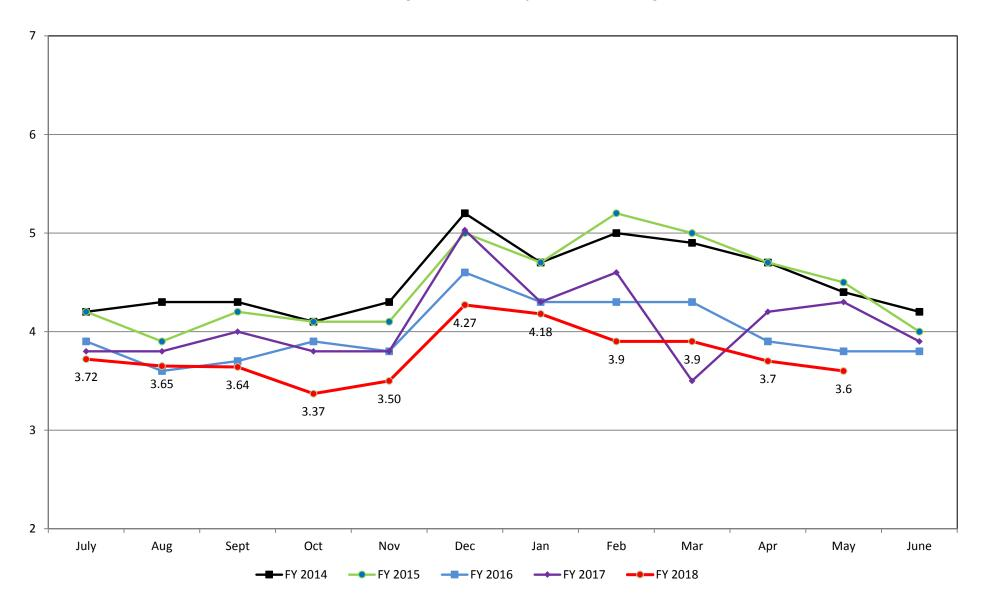
Budget by Appropriation Type and Object Class

Sales Goa	l: \$900 Million
900,000,000 -	
800,000,000 -	
700,000,000 -	
600,000,000 -	
500,000,000 -	903,036,088
400,000,000 -	300,000,000
300,000,000 -	
200,000,000 -	
100,000,000 -	
0 -	-3,036,088
-100,000,000 -	Lottery Fund
■ YTD Revenue	Rem. Revenue Budget

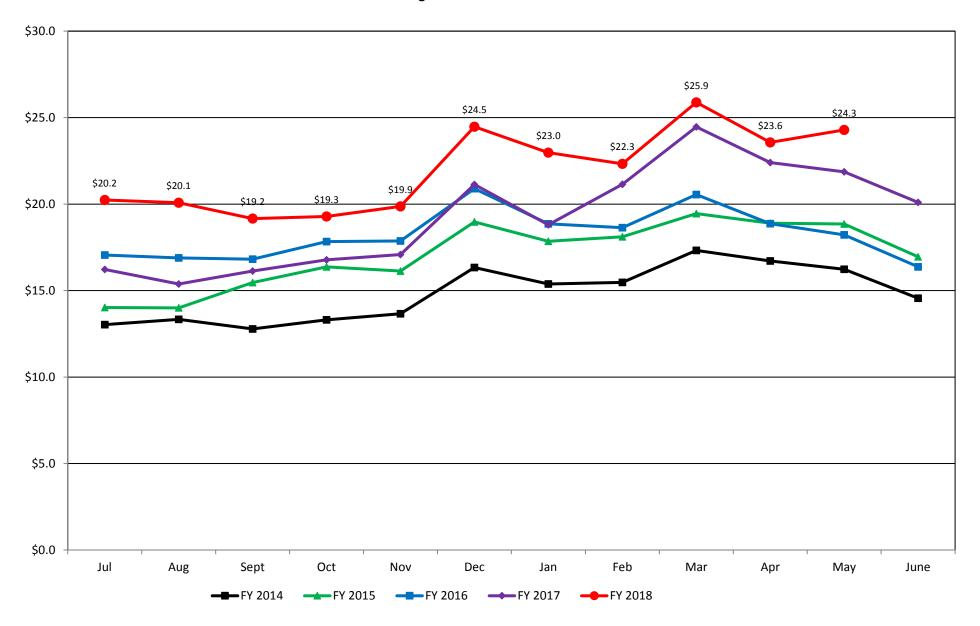
Appropriation	Object Class	Budget	Expenditures	Encumbered	Remaining	% Used
I. Operating:	6000 - Personal Services	4,363,300	3,947,455	-	415,845	90.47%
	6100 - Employee Related Expenditures	1,891,800	1,669,250	-	222,550	88.24%
	6200 - Professional And Outside Services	561,800	366,228	188,004	7,569	98.65%
	6500 - Travel - In-State	271,600	182,718	30,406	58,476	78.47%
	6600 - Travel - Out-Of-State	36,800	51,297	-	-14,497	139.39%
	7000 - Other Operating Expenditures	1,123,200	921,408	163,160	38,632	96.56%
	8100 - Capital Outlay	-	3,348	-	-3,348	100.00%
	8400 - Capital Equipment	-	24,176	-	-24,176	100.00%
	8500 - Non-Capital Equipment	70,000	28,997	17,049	23,953	65.78%
	9100 - Transfers Out	140,000	157,231	-	-17,231	112.31%
	- NOT ENTERED	-	-	-	-	100.00%
	Total:	8,458,500	7,352,106	398,619	707,775	91.63%
2. Advertising:	6200 - Professional And Outside Services	-	-	-	-	100.00%
	7000 - Other Operating Expenditures	15,450,000	9,798,417	5,678,672	-27,088	100.189
	8400 - Capital Equipment	-	-	-	-	100.009
	8500 - Non-Capital Equipment	50,000	-	-	50,000	
	- NOT ENTERED	-	-	-	-	100.00%
	Total:	15,500,000	9,798,417	5,678,672	22,912	99.85%
3. Instant Printing:	6200 - Professional And Outside Services	-	-	-	-	100.00%
	6600 - Travel - Out-Of-State	-	-	-	-	100.00%
	7000 - Other Operating Expenditures	16,294,400	12,137,511	2,248,404	1,908,485	88.299
	8400 - Capital Equipment	3,600,000	-	-	3,600,000	
	- NOT ENTERED	-	-	-	-	100.009
	Total:	19,894,400	12,137,511	2,248,404	5,508,485	72.31%
I. Sales Commissions:	7000 - Other Operating Expenditures	60,549,000	55,128,115	0	5,420,885	91.05%
	- NOT ENTERED	-	-	-	-	100.00%
	Total:	60,549,000	55,128,115	0	5,420,885	91.05%
5. On-line Vendor Fees:	6200 - Professional And Outside Services	11,038,500	9,564,570	452,439	1,021,491	90.75
	- NOT ENTERED	-	-	-	-	100.00%
	Total:	11,038,500	9,564,570	452,439	1,021,491	90.75%
	Grand Total:	115.440.400	93,980,719	8.778.133	12.681.548	89.01%



Ticket Vending Machine - Monthly Out-of-Stock Averages



Arizona Lottery
Vending Machine Sales - Instant Tickets



Draw Games - Advertised Jackpot Comparisons May FY2018 vs FY2017

	FY2018 Jackpot			FY2017 Jackpot				
Powerball	Wed	Sat	Wkly Sales	Wed	Sat	Wkly Sales		
05/05/18	\$195.0	\$215.0	\$1.81	\$130.0	\$147.0	\$1.67		
05/12/18	\$233.0	\$257.0	\$2.06	\$165.0	\$184.0	\$1.72		
05/19/18	\$280.0	\$306.0	\$2.28	\$204.0	\$228.0	\$2.02		
05/26/18	\$40.0	\$50.0	\$1.24	\$250.0	\$275.0	\$2.41		

Total Monthly Sales \$7,813,702 \$9,192,161

		FY2018 Jackp	oot		FY2017 Jack	pot
Mega Millions	Tue	Fri	Wkly Sales	Tue	Fri	Wkly Sales
05/05/18	\$126.0	\$143.0	\$1.0	\$15.0	\$20.0	\$0.57
05/12/18	\$40.0	\$45.0	\$0.76	\$25.0	\$30.0	\$0.57
05/19/18	\$50.0	\$55.0	\$0.76	\$36.0	\$43.0	\$0.57
05/26/18	\$60.0	\$73.0	\$0.79	\$50.0	\$58.0	\$0.60

Total Monthly Sales \$3,605,568 \$2,578,160

		FY2018 Jack	pot	FY2017 Jackpot				
The Pick	Wed	Sat	Wkly Sales	Wed	Sat	Wkly Sales		
05/05/18	\$4.2	\$4.3	\$0.67	\$2.0	\$2.2	\$0.56		
05/12/18	\$4.5	\$4.6	\$0.68	\$2.2	\$2.3	\$0.53		
05/19/18	\$4.8	\$4.9	\$0.70	\$2.5	\$2.6	\$0.53		
05/26/18	\$5.1	\$5.2	\$0.74	\$2.8	\$3.0	\$0.56		

Total Monthly Sales \$3,313,243 \$2,417,722

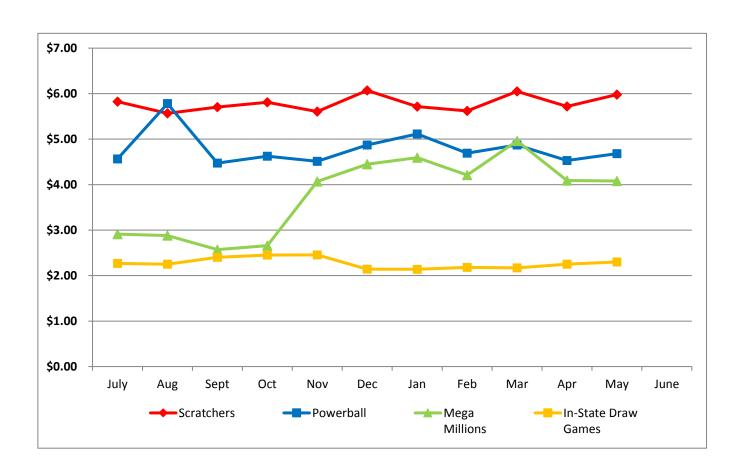
Jackpot and weekly sales amounts are in millions

High jackpot for the period

Arizona Lottery

Average Wager Transactions - By Game

				In-State
			Mega	Draw
	Scratchers	Powerball	Millions	Games
July	\$5.82	\$4.56	\$2.91	\$2.27
Aug	\$5.57	\$5.78	\$2.88	\$2.25
Sept	\$5.70	\$4.47	\$2.57	\$2.40
Oct	\$5.81	\$4.62	\$2.66	\$2.45
Nov	\$5.61	\$4.51	\$4.07	\$2.46
Dec	\$6.07	\$4.87	\$4.45	\$2.14
Jan	\$5.72	\$5.12	\$4.59	\$2.14
Feb	\$5.62	\$4.69	\$4.21	\$2.18
Mar	\$6.05	\$4.87	\$4.96	\$2.17
Apr	\$5.72	\$4.53	\$4.09	\$2.25
May	\$5.98	\$4.68	\$4.08	\$2.30
June				
Average				



Instant Scratch Game Profiles Report to Arizona Lottery Commission June 28, 2018

This report has been provided to the Lottery Commission regarding instant scratch game profiles planned for Arizona Lottery instant scratch games. The Commission is requested to approve these game profiles. After Commission approval, staff will commence with plans for printing, distribution, and sales of these games.

NEW GAME PROFILES

Attached for the Lottery Commission's action are new instant scratch game profiles: Reindeer Series #1178, Holiday Cash Drop #1179, Christmas Crossword #1180, Holiday 7 #1181, Money Tree #1182, White Ice 7s #1183, \$100,000 Holiday Countdown #1184, Green Line Slingo® Trio #1185, \$100,000 Crossword #1187, Fruit Explosion #1188, Magic Number Bingo #1189, and \$250,000 Crossword #1191.

Reindeer Series #1178. This \$1 game has a top prize of \$500 and will be printed at a quantity of approximately 3.1 million tickets.

<u>Holiday Cash Drop #1179.</u> This \$2 game has a top prize of \$10,000 and will be printed at a quantity of approximately 2 million tickets.

<u>Christmas Crossword #1180.</u> This \$3 game has a top prize of \$20,000 and will be printed at a quantity of approximately 1.9 million tickets.

Holiday 7 #1181. This \$5 game has a top prize of \$50,000 and will be printed at a quantity of approximately 1.9 million tickets.

<u>Money Tree #1182.</u> This \$10 game has a top prize of \$100,000 and will be printed at a quantity of approximately 1.4 million tickets.

<u>White Ice 7s #1183.</u> This \$20 game has a top prize of \$500,000 and will be printed at a quantity of approximately 1.4 million tickets.

<u>\$100,000 Holiday Countdown #1184.</u> This \$10 game has a top prize of \$100,000 and will be printed at a quantity of approximately 1.2 million tickets.

<u>Green Line Slingo® Trio #1185.</u> This \$5 game has a top prize of \$50,000 and will be printed at a quantity of approximately 2.6 million tickets.

<u>\$100,000 Crossword #1187.</u> This \$10 game has a top prize of \$100,000 and will be printed at a quantity of approximately 2.5 million tickets.

Fruit Explosion #1188. This \$3 game has a top prize of \$20,000 and will be printed at a quantity of approximately 2.4 million tickets.

<u>Magic Number Bingo #1189.</u> This \$5 game has a top prize of \$50,000 and will be printed at a quantity of approximately 3.2 million tickets.

\$250,000 Crossword #1191. This \$20 game has a top prize of \$250,000 and will be printed at a quantity of approximately 1.6 million tickets.

Fantasy 5 Million Dollar Giveaway 2nd Chance Promotion Profile #89 Report to Arizona Lottery Commission June 28, 2018

This report has been provided to the Lottery Commission regarding the *Fantasy 5 Million Dollar Giveaway* Second Chance Promotion Profile.

Starting August 1, 2018, players may enter winning and non-winning Fantasy 5 tickets for a chance to win cash prizes of five thousand dollars (\$5,000) or one million dollars (\$1,000,000).

The Commission is asked to approve this profile.

Alice Cooper Second Chance Promotion Profile #90 Report to Arizona Lottery Commission June 28, 2018

This report has been provided to the Lottery Commission regarding the Alice Cooper Second Chance Promotion Profile.

Starting in August, 2018, players may enter non-winning tickets from instant ticket game #1186 *Alice Cooper* for a chance to win VIP tickets to Alice Cooper's Annual Christmas Pudding Concert or Alice Cooper merchandise.

The Commission is requested to approve the attached profile.

Amended Fast Play Game Profile Report to Arizona Lottery Commission June 28, 2018

This report has been provided to the Lottery Commission regarding a Fast Play game profile planned for Arizona Lottery Fast Play games. The Commission is requested to approve the one attached amended game profile. After Commission approval, staff will commence with plans for game development, launch and subsequent sales of the game listed below.

AMENDED GAME PROFILE

Attached for the Lottery Commission's action is the amended Fast Play game profile, \$20 on the Spot #108.

<u>\$20 on the Spot #108.</u> This \$1 Fast Play game has a top prize of \$2,000. A total of 18 numbers are generated and used to identify whether a particular ticket is a winner of one or more instant prizes. A player may win up to 10 times on a single ticket.

Amendment: The number "20" has been excluded from all play symbols to eliminate player confusion.

Fast Play Game Profiles
Report to Arizona Lottery Commission
June 28, 2018

This report has been provided to the Lottery Commission regarding Fast Play game profiles planned for Arizona Lottery Fast Play games. The Commission is requested to approve the two attached game profiles. After Commission approval, staff will commence with plans for game development, launch and subsequent sales of the games listed below.

NEW GAME PROFILES

Attached for the Lottery Commission's action are the following Fast Play game profiles: *Crazy* 8s #110 and *Cherry Twist Progressive* #111.

<u>Crazy 8s #110.</u> This \$5 Fast Play game has a top prize of \$50,000. A total of 19 numbers are generated and used to identify whether a particular ticket is a winner of one or more instant prizes. A player may win up to 16 times on a single ticket.

<u>Cherry Twist Progressive #111.</u> This \$5 Fast Play game includes a jackpot starting at \$5,000. A total of 30 play symbols are generated and used to identify whether a particular ticket is a winner of one or more instant prizes. A player may win up to eight times on a single ticket. A progressive jackpot is a jackpot that increases each time a ticket is sold but the jackpot is not won. When the progressive jackpot is won, the jackpot for the next ticket is reset to \$5,000 and resumes increasing under the same rule.

Triple Twist Game Profile Report to Arizona Lottery Commission June 28, 2018

This report has been provided to the Lottery Commission regarding an online game profile planned for Arizona Lottery online games. The Commission is requested to approve this attached game profile. After Commission approval, staff will commence with plans for game development, launch and subsequent sales of the game listed below.

NEW GAME PROFILE

Attached for the Lottery Commission's action is the new online game profile *Triple Twist*.

<u>Triple Twist.</u> This \$2 online game is drawn six days a week and includes a jackpot starting at \$200,000. A total of three lines of six numbers, each from a 42-number matrix, are selected as a game play. A player can win up to four times on a single ticket by matching 3, 4, 5, or 6 of the numbers drawn in any order, on a single line, or five or more on all three lines combined.